

## 3'6" 8'0" Entry Door Solutions



#### Classic Craft- Walnut Grain



### Optional Dentil Shelves

Available for all Classic Craft Craftsman Lite doors.



Pairs with 3'6" wide doors.

ccw8900\_ ccw8905\_ ccw8906\_ ccw8907\_ Glass Options Available

**Privacy & Textured** 

### Classic Craft- Fir Grain



CCA87100









CCA87131

CCA87111

CCA87132

Note: Product images show exterior side of door. Colors may vary from an actual application due to fluctuations in finishing. Glass privacy ratings may be more or less than indicated, based on glass design and size of glass. Glass designs may differ from depiction due to handcrafting and size of glass. See your Therma-Tru seller or visit www.thermatru.com for details on limited warranties and exclusions, glass privacy ratings and designs, and ENERGY STAR® qualified products.

LIFETIME TRANSFERABLE



www.thermatru.com

©2023 Therma-Tru Corp. All rights reserved. ENERGY STAR is a government program that helps consumers protect the environment through superior energy efficiency and is a registered trademark of the U.S. Department of Energy and the U.S. Environmental Protection Agency.

CCA87300 CCA87600

# 3'6" 8'0" Entry Door Solutions

# THERMA

## **Classic Craft- Mahogany Grain**







CCR8151





CCR820537



CCR81512

CCR820537A



CCR81516









CCR820527



CCR81415

CCR89919



CCR8100



CCR8222



CCR8040

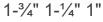
CCR8205A

# Clavos & Strap Hinges











18"



CCR8225





CCR8205



Augustine



Borassa



Lucerna




Homeward



Arborwatch



Rainglass





Low-E



Satin-Etch

www.thermatru.com

Note: Product images show exterior side of door. Colors may vary from an actual application due to fluctuations in finishing. Glass privacy ratings may be more or less than indicated, based on glass design and size of glass. Glass designs may differ from depiction due to handcrafting and size of glass. See your Therma-Tru seller or visit www.thermatru.com for details on limited warranties and exclusions, glass privacy ratings and designs, and ENERGY STAR® qualified products.



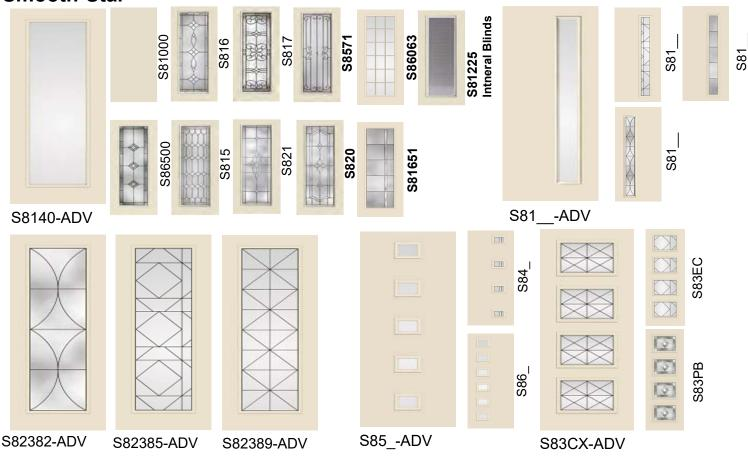


©2023 Therma-Tru Corp. All rights reserved. ENERGY STAR is a government program that helps consumers protect the environment through superior energy efficiency and is a registered trademark of the U.S. Department of Energy and the U.S. Environmental Protection Agency.

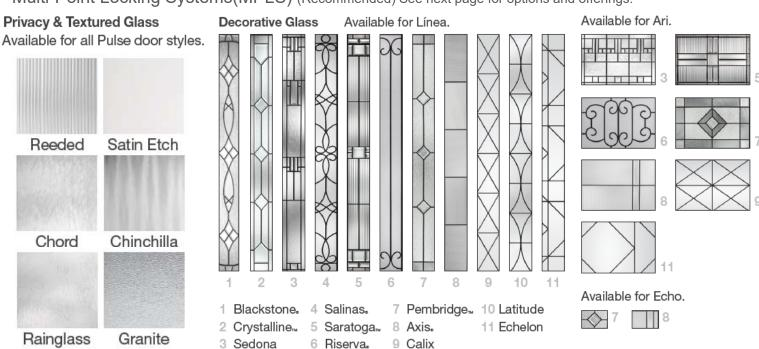
## 3'6" 8'0" Entry Door Solutions



### Smooth-Star\*\*



<sup>\*\*</sup>Full Lite Smooth-Star Doors and Pulse Ari will have wider stiles. Door styles will have approximately 9" Stile Widths Multi-Point Locking Systems(MPLS) (Recommended) See next page for options and offerings.



Note: Product images show exterior side of door. Colors may vary from an actual application due to fluctuations in finishing. Glass privacy ratings may be more or less than indicated, based on glass design and size of glass. Glass designs may differ from depiction due to handcrafting and size of glass. See your Therma-Tru seller or visit www.thermatru.com for details on limited warranties and exclusions, glass privacy ratings and designs, and ENERGY STAR® qualified products.

www.thermatru.com





# Multi-Point Locking Systems (MPLS) THERMA













Forte



Prospect

#### Lever-Style Finish Options



Note: Product images show exterior side of door. Colors may vary from an actual application due to fluctuations in finishing. Glass privacy ratings may be more or less than indicated, based on glass design and size of glass. Glass designs may differ from depiction due to handcrafting and size of glass. See your Therma-Tru seller or visit www.thermatru.com for details on limited warranties and exclusions, glass privacy ratings and designs, and ENERGY STAR® qualified products.

www.thermatru.com









#### PrismaGuard® Stains -2023





















## Refreshed beauty.

Our expanded offering of PrismaGuard, stains and paints is designed to meet the homeowner demand for the light and refreshing colors that define current trends.

These eight new colors give our customers the option to explore entirely new aesthetics and moods at their entryways - all backed by the premium quality of PrismaGuard.

#### PrismaGuard® Paints -2023

**Alpine** (SW7006 Extra White)

> Indigo (SW6244 Naval)

**NEW** Canyon (SW7701 Cavern Clay)

Granite (SW7074 Software)

**NEW** Estuary (SW6222 Riverway)

Ruby Red (SW6871 Positive Red)

**NEW** Peregrine (SW7062 Rock Bottom)\*\*

> **NEW** Arctic Ice (SW6478 Watery)

Cabernet (SW6300 Burgundy)

Onyx (SW6258 Tricorn Black)

Cypress (SW6178 Clary Sage)

Chestnut (SW6076 Turkish Coffee)

**NEW** Obsidian\* (SW6258 Tricorn Black)\*\*

**NEW** Golden Wheat (SW6381 Anjou Pear)

**NEW** Elk (SW7675 Sealskin)\*\*

<sup>\*\*</sup>Recommended comparable Sherwin-Williams paint color (not an exact match).





Fiber-Classic. Smooth-Star, Profiles, Traditions, Pulse







Professional Application

Note: Product images show exterior side of door. Colors may vary from an actual application due to fluctuations in finishing. Glass privacy ratings may be more or less than indicated, based on glass design and size of glass. Glass designs may differ from depiction due to handcrafting and size of glass. See your Therma-Tru seller or visit www.thermatru.com for details on limited warranties and exclusions, glass privacy ratings and designs, and ENERGY STAR® qualified products.

TRANSFERABLE



©2023 Therma-Tru Corp. All rights reserved. ENERGY STAR is a government program that helps consumers protect the environment through superior energy efficiency and is a registered trademark of the U.S. Department of Energy and the U.S. Environmental Protection Agency.

www.thermatru.com

LIFETIME

<sup>\*</sup>Obsidian = LV Black (PrismaGuard Mixable Paint)